

Investor Briefing

Dave Mowry, CEO

November 2019



Safe Harbor Statement

Certain statements made over the course of this presentation may be forward-looking in nature, involving known and unknown risks, assumptions, uncertainties and other factors that may cause the actual results, performance and achievements of the company to be materially different from those projected or implied by such forward-looking statements. For a discussion of such factors, we refer you to the "Risk Factors" discussion contained in our Form 10-K and follow on Form 10-Qs filed with the Securities and Exchange Commission.

Regulation G

This presentation contains certain non-GAAP measures which are provided to assist in an understanding of the Cutera business and its operational performance. These measures should always be considered in conjunction with the appropriate GAAP measure. Reconciliations of all non-GAAP amounts to the relevant GAAP amount are provided as an attachment to this presentation.

Cutera Snapshot

Founded by laser engineers and located in the heart of Silicon Valley

400+ employees with a presence in over 50 countries

Senior Leadership Team with proven track records

Scale & Scope to Win:
Coverage of all
Verticals, Sole-focus on
EBD aesthetics

Evidence-based technology -> in-house design, development, manufacturing & distribution of

Recognized industry "insiders" lead commercial teams



Shape the future of global aesthetics through an

UNCOMPROMISING PURSUIT OF INNOVATION

with our team of talented and highly empowered employees, committed to challenging the status quo

CUTERA

Pursuing Leadership in Large and Fast-Growing Global Markets

\$10B Global Aesthetic Medicine Market

10% Projected Annual Market Growth

Customer Groups:

- Dermatologists
- Plastic Surgeons
- Vascular Surgeons
 - **General Practitioners**
 - **OB/GYNs**
 - Non-MD spas
 - **Dentists**

↑ in consumers considering a cash-pay cosmetic procedure (2018 vs. 2013)

Body Contouring - ranking among cosmetic procedures in 2018, by popularity & customer satisfaction

Verticals:

Body Sculpting

Revitalization

Women's Health

Face & Skin

Forward 5-year CAGRO.

International Body Contouring and Skin Revitalization market

Serving the Needs of Our Customers



CUTERA®

Customer Considerations

Protection from Reimbursement Pressures

Patient Flow & Treatment Options

Clinical Outcomes & Ease of Use

Return on Investment

Procedure-Related Revenue (consumables) Service Agreement

FACE + BODY AESTHETIC SOLUTIONS

System

Revenue

Creating Value for Our Customer

Patient Outcomes are "Table Stakes":

- Patient Experience
- Procedural Comfort
- End-Result Satisfaction

Word of Mouth

<u>Value Drivers – Our Opportunities to Differentiate</u>:

- Procedure Profitability
- Increased Equipment Capacity
- Increasing Practice Volumes for our Customers



Value Proposition Provides Customers with Short Equipment ROI:

- Avg. Customer ROI between 6-9 months
- Applies Across All Key Verticals

A Phased Approach to Achieving our Aspirations

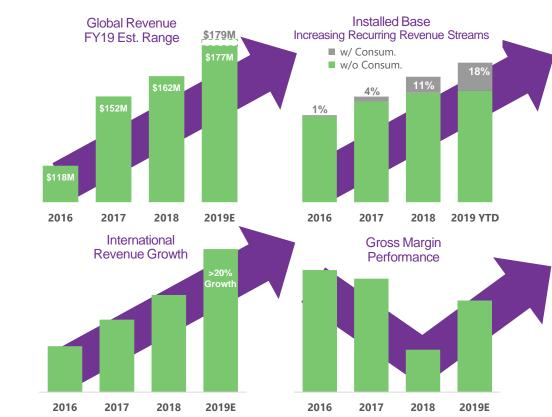
Early results reflecting the value of our investments

Phase 1:

2019 - 2020

Foundational Investments

- Priming R&D Pipeline, Establishing a Cadence
- North American Practice Development Resources
- Targeted Int'l Market Expansion
- Increased Field Service & Customer Support
- Back-office Infrastructure and Supply Chain





CUTERA®

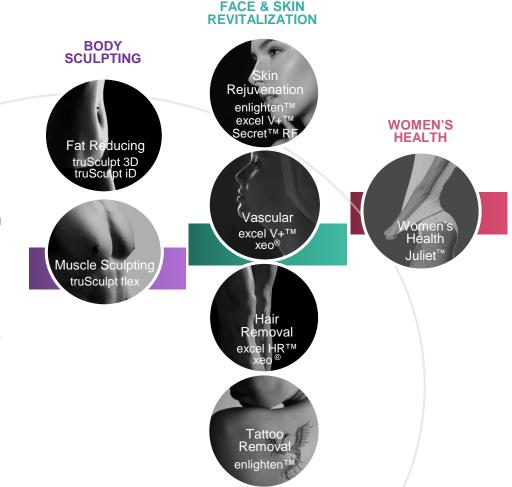
FACE + BODY AESTHETIC SOLUTIONS

COMMERCIAL APPROACH

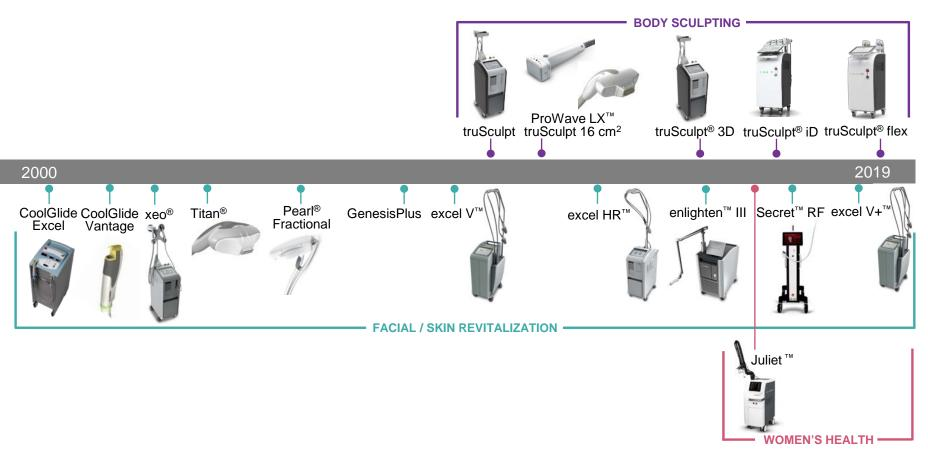
FACE + BODY AESTHETIC SOLUTIONS CUTERA*

Portfolio: Comprehensive Energy-Based Aesthetics

- CUTERA's broad portfolio and reputation provide a competitive advantage
- Body Contouring segment pacing market growth with \$950M and +10% CAGR*
- Global Skin Revitalization markets experiencing strong consistent growth
- Portfolio provides strong ROI for Dermatologists, Plastic Surgeons & non-core medical specialties



Technology Driven with Proven Track Record of Delivering Innovation



Focusing on Providing Differentiated Face and Skin Revitalization Technology

Future-forward R&D

- Exploring new verticals in skin and facial rejuvenation
- Augmenting into a broader array of platforms
- Continuing to develop best-in-class technology






Raising the bar for Vascular Aesthetic Laser Performance

Core-customer "workhorse" differentiated on efficacy & procedural efficiency

CUTERA®

	excel°V+	Competitor A	Competitor B	
Wave Lengths	532 / 1064 nm	595 / 1064 nm	585 nm	
Spot Size	Up to 16mm	Up to 15mm	Up to 10mm	
Cooling	Integrated Sapphire Contact Cooling	Cyrogen or optional Contact Cooling	Air Cooling	
Calibration	Auto-Calibrating	Manual Required Daily	Manual Required Daily	
Warm-up Time	2 mins	5 Mins	10-15 mins	
Navigation	Yes	Yes	No	



"If My Clinic was on fire and I had to save one system, I would choose excel V+; Cutera nailed it with the excel V+ on both fronts: 16 mm spot for Vascular Handpiece and the Dermastat." - **Dr. Vic Ross** (Scripps)

Break-out Success in Radio Frequency (RF) Microneedling

Core-customer "fan favorite" that provides precise, customized dermal remodeling for immediate patient results and very minimal downtime

CUTERA®

	Secret™rF	Competitor A	Competitor B	Competitor C
RF Power	up to 25 w (25 tip) up to 75 w (64 tip)	up to 75 w	up to 50 w	5 w per pair
Tip Options	Non insulated 25 Semi insulated 25 Semi insulated 64	Non insulated 24 Semi insulated 24 Semi insulated 60	49 needles	10 (5 pairs) 14 (7 pairs) sub Q
Depth of Energy (mm)	0.5 to 3.5 mm (0.1 increments)	Fixed 0.6 mm or 3.0 mm	0.5 to 3.5 mm	Fixed 1-2 mm or sub Q 506 mm
Insertion Mechanism	Smooth motor	None	Solenoid	Solenoid
Treatment Time	20 min	30 min	45 min	60-90 min



Full Suite of Body Sculpting Platforms

From fat reduction systems to muscle building

- Broader coverage, paired treatment perform fat reduction treatment first coupled with muscle building
- Better outcomes compared to competitors no downtime, no pain
- High ROI for customers
- Lower cost per procedure
- Continuing to develop best-in-class technology



FACE + BODY AESTHETIC SOLUTIONS CUTERA

How CUTERA differentiates with truSculpt® iD

	truSculpt*iD	Laser	Cryolipolysis	Ultrasound
Treatment time	15min	100min	140min	60min
Consumable Cost	\$200-\$300	\$560	\$600	\$400 (x3)
Comfort	Hot stone massage	Waves of intense heat followed by brief cooling	Initial tugging followed by cooling	Slight vibration
Efficacy	~24% avg. reduction	~24% reduction	~22% avg. reduction	~11% avg. reduction (after 3 treatments)
Possible Side Effect	Temporary tenderness/redness	Temporary tenderness/ redness and nodules	Up to 4 weeks of tenderness, bruising and itching	Temporary redness
Can Treat:		X	X X X X	X
Results in 1 Tx	YES	YES	YES	NO

Expanding our Body Sculpting Offering

truSculpt[®]fleX

+30% Average increase in muscle mass¹

Patient satisfaction: comfortable and no downtime

Coverage area versus competitors

ROI: fast-growing market, lower cost of consumables, safe to delegate, treat almost any patient

Opportunity to use truSculpt iD and truSculpt flex as paired treatments



Easy to Use

Visible Results

Highly Configurable

Profitable Procedure



CUTERA®

FACE + BODY AESTHETIC SOLUTIONS

FINANCIAL PERFORMANCE

Third Quarter 2019 Financial Highlights



Increased 2019 Full Year Guidance:

\$177M - \$179M Improved GM over FY18 Adj. EBITDA of \$3.5M - 4.5M A Phased Approach to Achieving our Aspirations

Building Shareholder Confidence through Execution of our Plan

Phase III

Phase II

Phase

2019 – 2020 Foundational Investments

- North Amer. Practice Development Reps
- Focused Int'l Market Expansion
- Priming R&D Pipeline
- Increased Field Service & Support Focus
- Supply Chain & Back-office Infrastructure

2021 - 2023

Business Optimization

- Scaling North American Sales Team
- Cont. Int'l Expansion & Market Penetration
- Balanced of Core & Disruptive Products
- Expansion of Consumable Revenues
- Optimized Mfg & Distribution Structures
- Leveraged Back-office and G&A functions

2024 and Beyond Market Leadership

- Category Leadership via Differentiation
- Integrated Practice Services & Support
- Focus on Training & Medical Education
- Leadership Presence in Major Int'l Markets
- Balanced Revenues: Systems & Recurring

Investment Summary

Positioned to Deliver Shareholder Value

Large and Growing Markets w/ Strong Fundamentals

\$10B markets growing double-digits

Established Company with Renewed Focus

- Track record of Innovation aligned to our customer
- Sales Force Investments showing returns

Significant Installed Base with Core-customer group

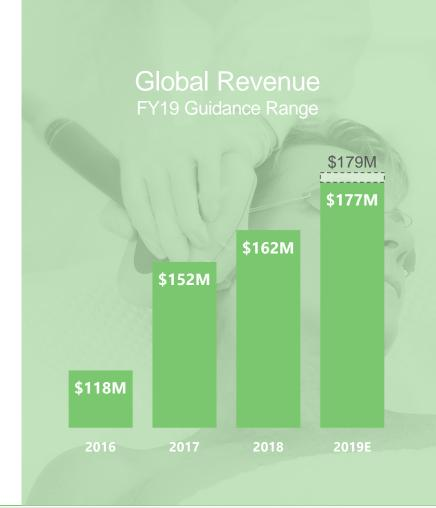
- >11K+ active systems installed
- Recognized as high-quality producer

Evolving Razor + Blade Business Model

>50% of systems sold in Q3 generate consumable revenue

Improving GM and Delivering Operating Leverage

- Driving increased pricing discipline on systems
- Increasing volumes of higher margin consumables
- Making key Infrastructure investments unlocking future leverage





Thank You

November 2019

